What do your AAPPL scores mean?

Profe Rita Barrett Portland Adventist Academy May, 2017






Before you see your score

It is important for you to understand what your score means. Otherwise, it will just be a number to compare with your classmates.

First, let's reflect on the testing experience.



Student feedback on the test (top half only)



Academia Adventista de Portland			
	Nombre:		
	Español 1 Periodo		
My reflect:	Español 1 Periodo: Fecha:		
Before taking the test, I felt	on the AAPPL testing	perience	
and I tell			
 a. I was present when we went of b. I practiced as 	over the demo 4		
c. I practiced the vocabula	s on my own	Yes	No
c. I practiced the vocabulary on G Compared to what you had imaging	Quizlet (Schoology link)	Yes	
Compared to what you had imagined, t a. harder b. the same	the test was	Yes	No
c. easier Did you have any difficulties with a			
c. easier Did you have any difficulties with the tes a. no b. yes - if so, please explain:	st itself (not related to your proficien	(S)	
c. easier Did you have any difficulties with the tes a. no b. yes-if so, please explain: After you see your scores, how do they con dy reading Score:	st itself (not related to your proficien		
c. easier Did you have any difficulties with the tes a. no b. yes - if so, please explain: After you see your scores, how do they con fyreading Score: a. was higher than 1 expected was higher than 1 expected	st itself (not related to your proficien mpare with where you thought you v My listening Score:	vould rate?	-
c. easier Did you have any difficulties with the tes a. no b. yes-if so, please explain: After you see your scores, how do they con fyreading Score: a. was higher than I expected b. was about what I expected c. was lower than I expected d. Ihad no expense.	npare with where you thought you w My listening Score: a. was higher than J ex b. was short that	vould rate?	
C. easier Did you have any difficulties with the tes a. no b. yes - if so, please explain: After you see your scores, how do they con fyreading Score: a. was higher than I expected b. was about what I expected c. was lower than I expected d. I had no expectation what sking the AAPPL afformed	st itself (not related to your ptoficien mpare with where you thought you v My listening Score: a. was higher than I exp c. was lower than I exp c. was lower than I exp d. I had no expression	vould rate?	
C. easier Did you have any difficulties with the tes a. no b. yes - if so, please explain: After you see your scores, how do they con dyreading Score: a. was higher than I expected b. was about what I expected c. was been to be the sected	st itself (not related to your ptoficien mpare with where you thought you v My listening Score: a. was higher than I exp. b. was about what I exp. c. was lower than I exp. d. Ihad no expectation rest in continuing to grow in Spanisl	vould rate?	

Performance vs Proficiency

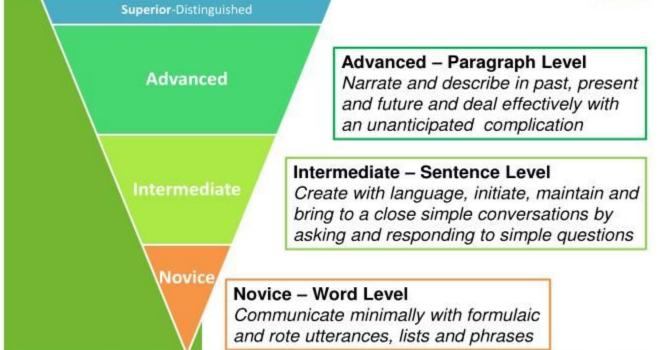
Your grades in Spanish class are based on assessment of your **performance**, that is, how you do on an activity that we have <u>practiced in class</u>.

Proficiency is how well you can communicate in Spanish <u>without practice</u>. It is your ability to have a spontaneous conversation with a native speaker, to read something you have never seen before or to write something you have not rehearsed. The AAPPL attempts to measure your **proficiency**.

NOTE: The targets on the proficiency timeline on the classroom wall are PERFORMANCE, not PROFICIENCY goals. Your proficiency will always lag behind your performance. (Musicians: think of playing a rehearsed piece in the band vs picking up a new piece of sheet music and trying it out on your instrument.)

ACTFL Proficiency Levels





PUBLIC SCHOOLS OF NORTH CAROLINA State Board of Education | Department of Public Instruction

The ACTFL rating scale

ACTFL Proficiency Guidelines	ACTFL Performance Scale	AAPPL Measure Performance Score	Fo	rm
Advanced Low	ADVANCED	Α		
Intermediate High		I-5		
Intermediate Mid		I-4		
Intermediate Mid	INTERMEDIATE	I-3		в
Intermediate Mid		I-2		
Intermediate Low		1-1		
Novice High		N-4	A	
Novice Mid	NOVICE	N-3		
Novice Mid		N-2		
Novice Low		N-1		

CASLS research question

"How many hours of study in high school programs does it take for students to reach the Intermediate-Mid to Intermediate-High proficiency ranges?"

Source: "How Many Hours of Instruction Do Students Need to Reach Intermediate-High Proficiency?" Center for Applied Second Language Studies (CASLS), University of Oregon, September 10, 2010

CASLS research findings

"Like other areas of study, what you get out depends on what you put in. Unfortunately, teachers, administrators, and parents often underestimate the amount of time students need... and they are then disappointed in the students' learning outcomes later. Of course, the number of hours needed to reach a specific proficiency level varies from student to student, but our research shows that only about 15% of students reach a proficiency level near Intermediate-Mid even after approximately 720 hours of study, which is about four years in a typical high school program."


Source: "How Many Hours of Instruction Do Students Need to Reach Intermediate-High Proficiency?" Center for Applied Second Language Studies (CASLS), University of Oregon, September 10, 2010, p. 1-2

The "Lake Wobegon Effect"

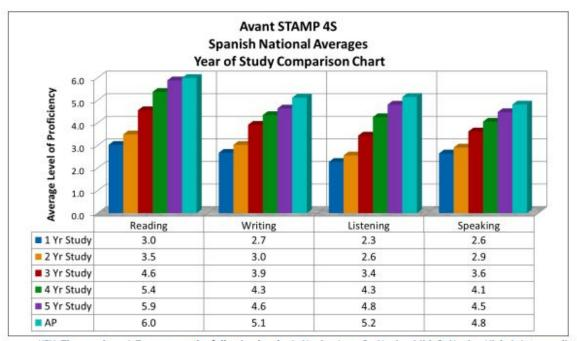
n. The tendency to treat all members of a group as above average, particularly with respect to numerical values such as test scores...; in a survey, the tendency for most people to describe themselves or their abilities as above average.

It is OK to be average! In fact, most of us are! That is what average means.

Lake Wobegon is Garrison Keillor's fictional town where "all the women are strong, all the men are good looking, and all the children are above average."



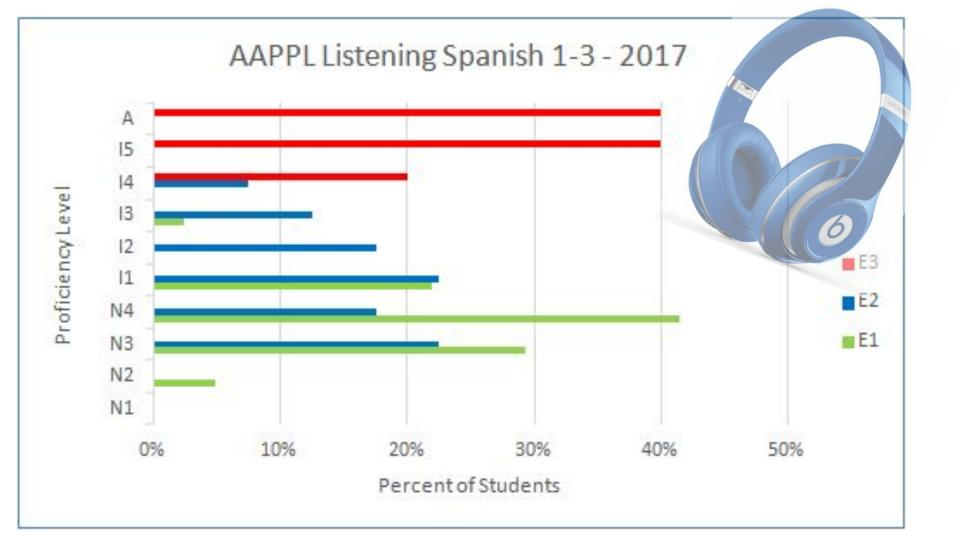
STAMP 2015-16 (CASLS Study)

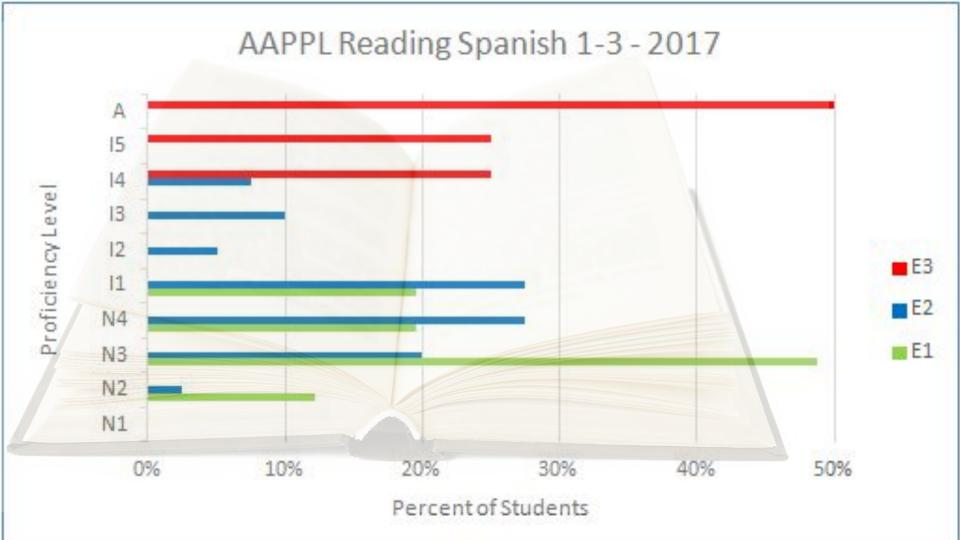


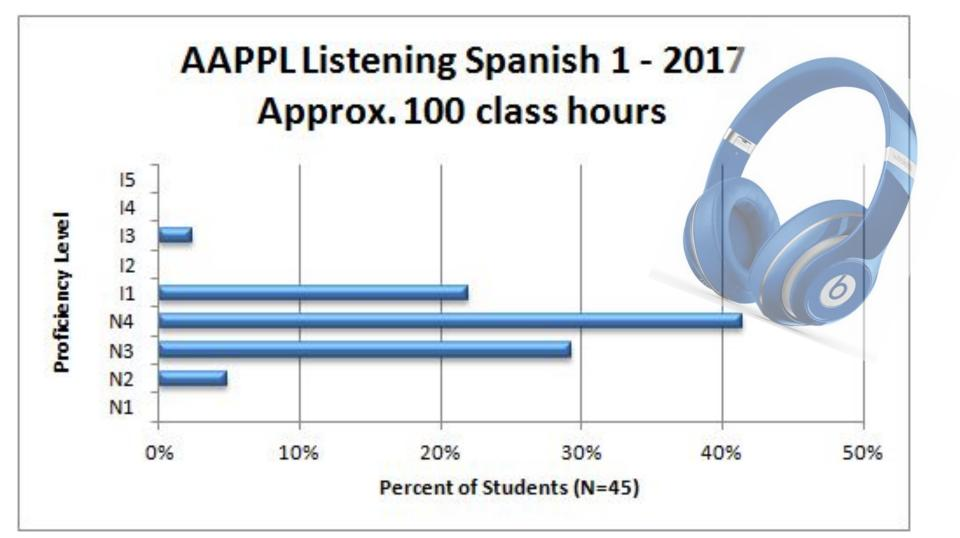
Note--average class hours 120-140 per year

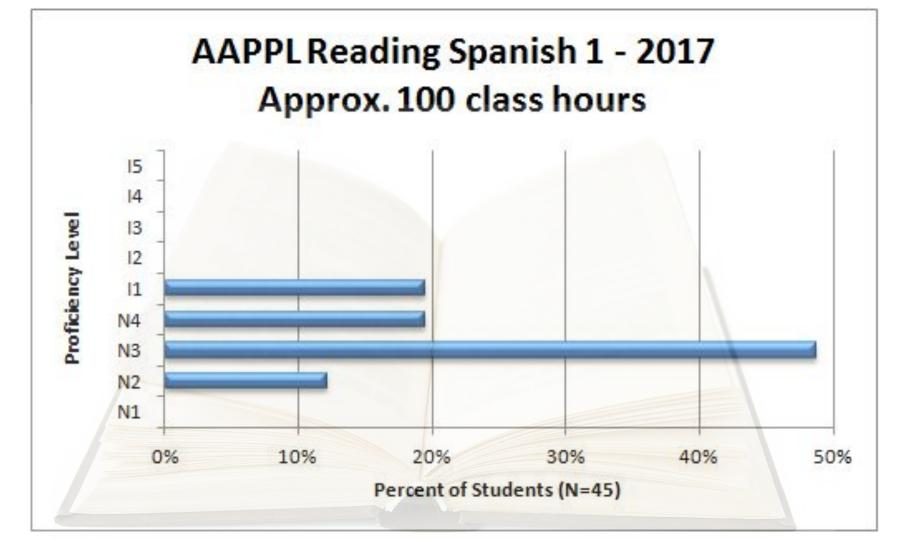
PAA 100 hours 2016-17 Average is 110-115 hours

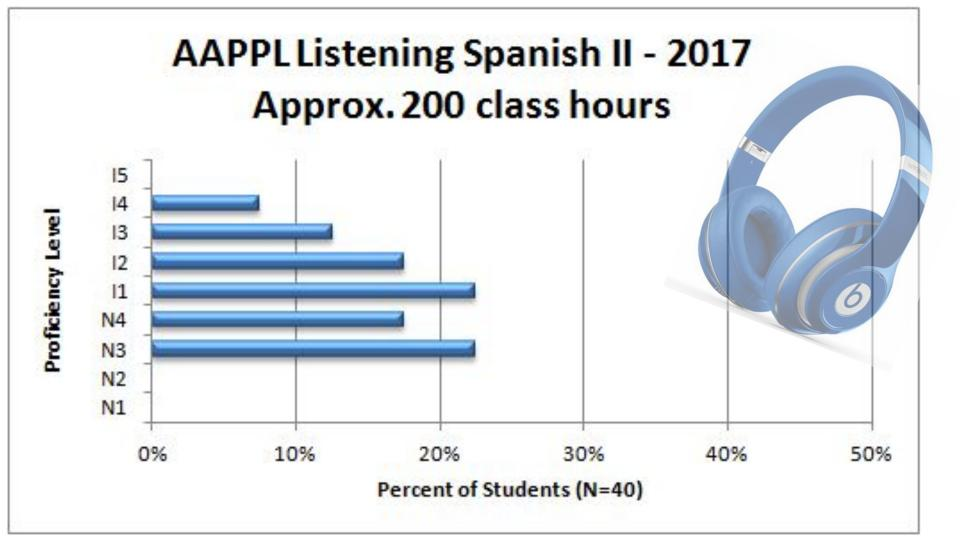
KEY: The numbers 1-7 represent the following levels: 1=Novice-Low, 2= Novice-Mid, 3=Novice-High 4=Intermediate-Low, 5=Intermediate-Mid, 6= Intermediate-High, 7=Advanced Low, 8=Advanced-Mid The numbers for each skill are averages for that particular test group/grade and indicate the average level of achievement for that group. A "2.8" for example, would indicate that this group is approaching Novice-High "3".

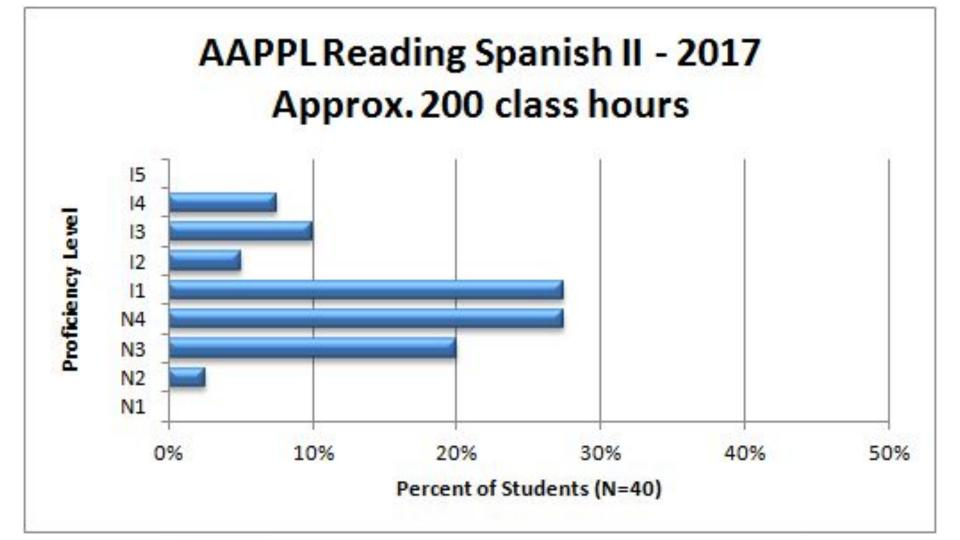


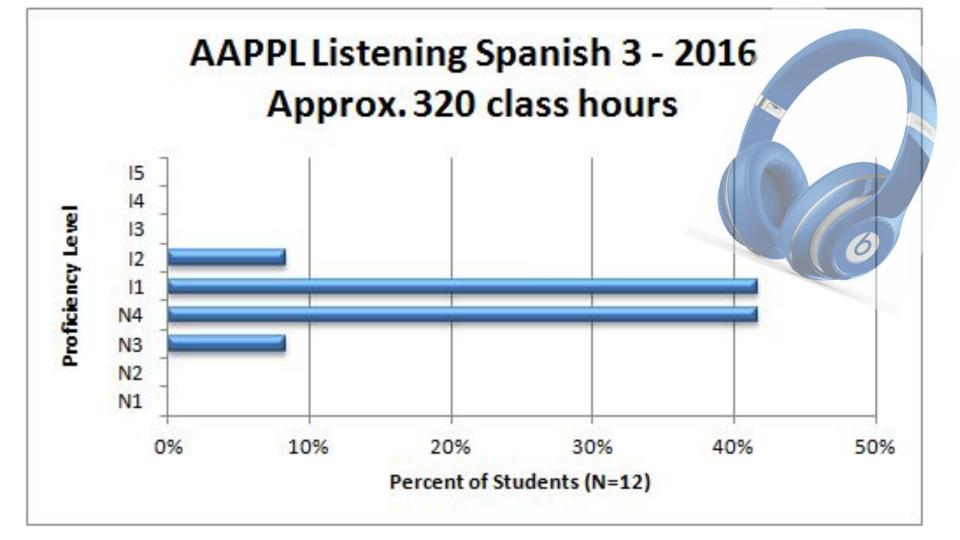


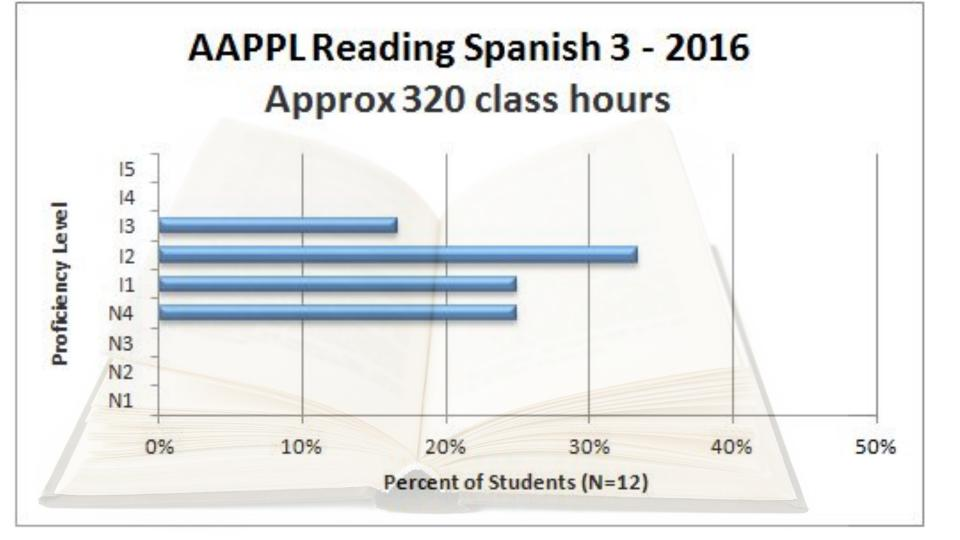


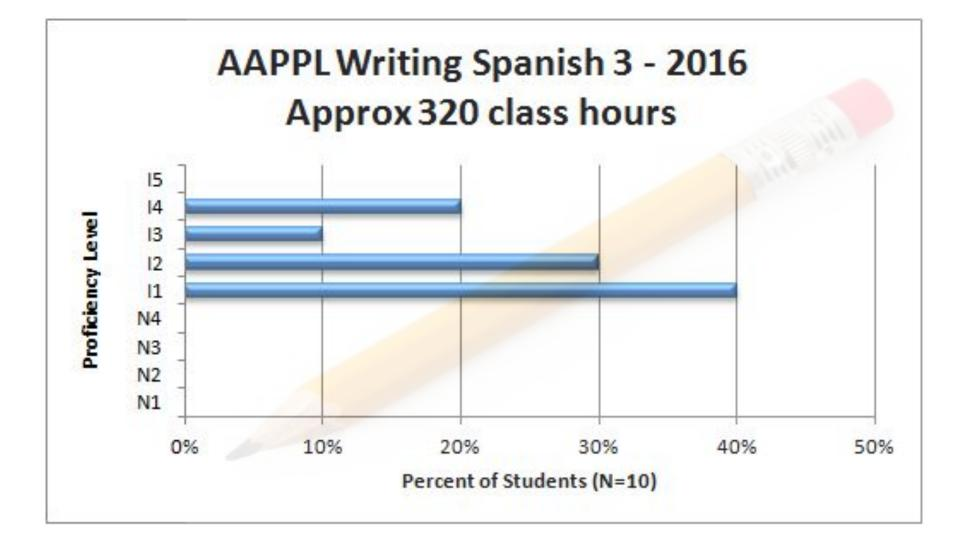


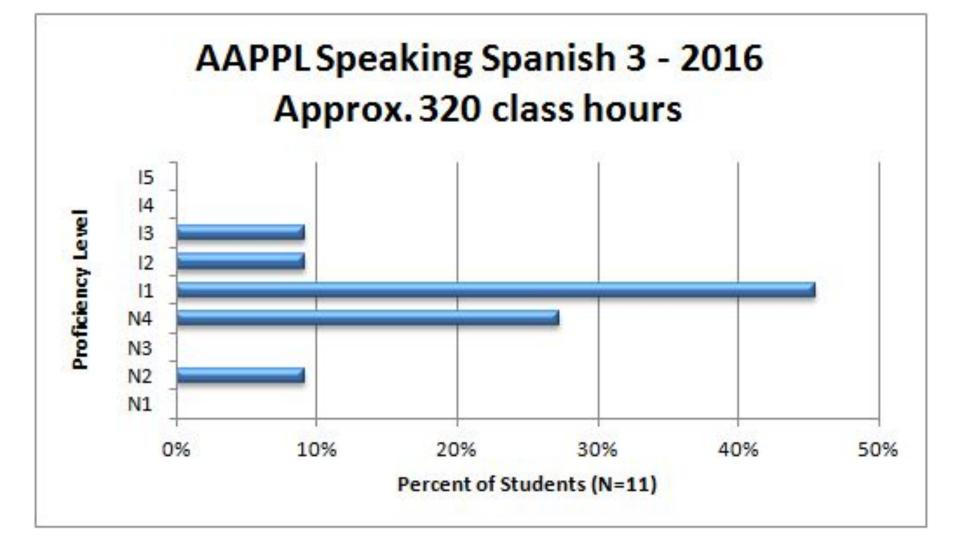




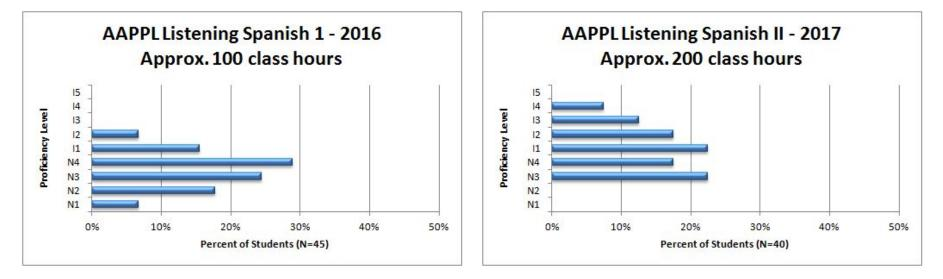




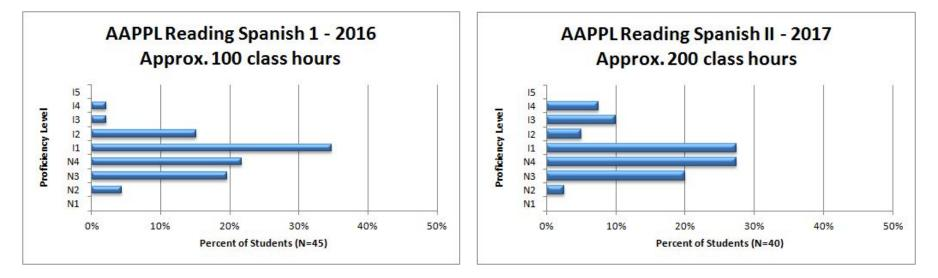




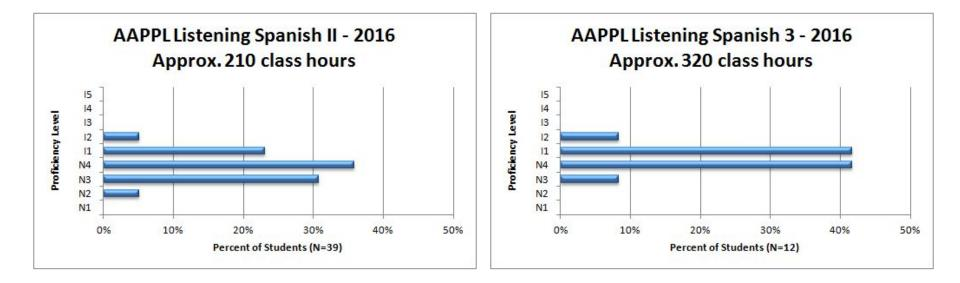
Comparisons between Sp. 1 2016 / Sp. 2 2017



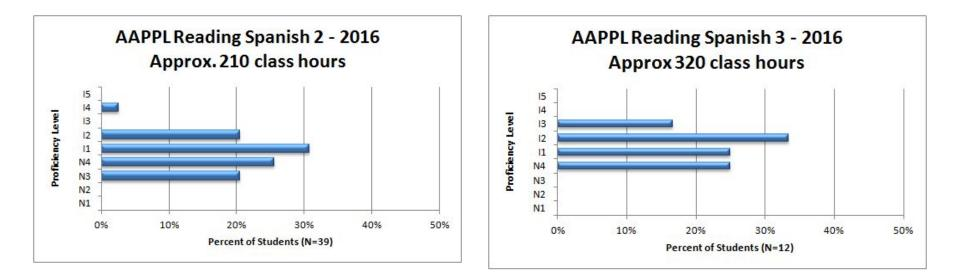
Comparisons between Sp. 1 2016 / Sp. 2 2017



Comparisons between Sp. 2 2016 / Sp. 3 2017




Comparisons between Sp. 2 2016 / Sp. 3 2017



Distribute individual test results

This test is just one snapshot of your performance on one day. Some results were lower, or in rare cases, higher than predicted from class performance. This test gives a hint of your proficiency level, but should not be taken as a definitive status.



Student feedback on the test (second part)



Academia Adventista de Portland	Nomi		
	Nombre:Español 1 Periodo:		
	Español 1 Periodo: Fecha:		
My reflection	Fecha:		
Before taking the test, I felt	on the AAPPL testing	erience	
After the test, I felt		areace	
How did you prepare for this test? a. I was present when we went of b. I practiced one or more demos c. I practiced on			
b. Ipractiant	over the dame		_
 b. Ipracticed one or more demos c. Ipracticed the vocabulary and 	s on man		
ne vocahulan	-) OWL		No
 c. I practiced the vocabulary on § Compared to what you had imagined, t a. harder b. the same 	Suiziet (Schoology link)	Yes	No
a. harder magned t	the test	Yes	No
b. the same	test was		
c. easier			
c. easier			
c. easier Did you have any difficulties mile			
c. easier Did you have any difficulties mile			
 c. easier did you have any difficulties with the tes a. no b. yes - if so, please explain: 	st itself (not related to your proficiency	e)	
 c. easier did you have any difficulties with the tes a. no b. yes - if so, please explain: 	st itself (not related to your proficiency	e)	
 c. easier did you have any difficulties with the tes a. no b. yes - if so, please explain: 	st itself (not related to your proficiency	e)	
c. easier bid you have any difficulties with the tes a. no b. yes - if so, please explain: er you see your scores, how do they con reading Score:	st itself (not related to your proficiency	e)	
c. easier bid you have any difficulties with the tes a. no b. yes - if so, please explain: er you see your scores, how do they con reading Score:	st itself (not related to your proficiency	e)	
c. easier bid you have any difficulties with the tes a. no b. yes - if so, please explain: er you see your scores, how do they con reading Score: was higher than I expected	st itself (not related to your proficience) mpare with where you thought you we My listening Score:	y) ould rate?	
c. easier did you have any difficulties with the tes a. no b. yes - if so, please explain: er you see your scores, how do they con reading Score: was higher than I expected was about what I expected	anpare with where you thought you we My listening Score:	y) puld rate?	
c. easier did you have any difficulties with the tes a. no b. yes - if so, please explain: er you see your scores, how do they con reading Score: was higher than I expected was about what I expected was lower than I expected lad no expected lad so expected	st itself (not related to your proficiency mpare with where you thought you wo My listening Score: a. was higher than I exp. b. was shows	y) puld rate?	2
c. easier did you have any difficulties with the tes a. no b. yes - if so, please explain: er you see your scores, how do they con reading Score: was higher than I expected was about what I expected was lower than I expected lad no expected lad so expected	st itself (not related to your proficiency mpare with where you thought you wo My listening Score: a. was higher than I exp. b. was shows	y) puld rate?	
c. easier bid you have any difficulties with the tes a. no b. yes - if so, please explain: er you see your scores, how do they con reading Score: was higher than I expected was lower than I expected was lower than I expected Ihad no expectation as taking the AAPPL affected	st itself (not related to your proficience) mpare with where you thought you we My listening Score: a. was higher than I expec c. was lower than I expec d. Had no expression	y) puld rate?	
c. easier bid you have any difficulties with the tes a. no b. yes - if so, please explain: er you see your scores, how do they con reading Score: was higher than I expected was lower than I expected was lower than I expected Ihad no expectation as taking the AAPPL affected	st itself (not related to your proficience) mpare with where you thought you we My listening Score: a. was higher than I expec c. was lower than I expec d. Had no expression	y) puld rate?	-
c. easier did you have any difficulties with the tes a. no b. yes - if so, please explain: er you see your scores, how do they con reading Score: was higher than I expected was about what I expected	st itself (not related to your proficience) mpare with where you thought you we My listening Score: a. was higher than I expe c. was lower than	y) puld rate?	

CASLS conclusion

Student proficiency is a direct result of instructional hours... Of course, even adequate time can be frittered away on activities that do not promote proficiency. If proficiency is the goal, the question for every decision becomes, "How will this improve proficiency?"

Source: "How Many Hours of Instruction Do Students Need to Reach Intermediate-High Proficiency?" Center for Applied Second Language Studies (CASLS), University of Oregon, September 10, 2010, p. 2

Implications for PAA's Spanish program

The large amount of reading we do in class is definitely producing results! How does outside of class reading (required for "A" grade) correlate to test performance? How can I get more students to read outside class? Weekly home practice readings are so important, yet few use them. How can we increase that?

My students need to hear voices other than mine, and especially need to get used to hearing recorded voices. Listening to audiobooks and our native speaker guests are a good start. Students should listen to podcasts outside of class, especially those who hope to achieve advanced proficiency in Spanish. Perhaps there should be an outside listening, as well as an outside reading requirement for "A" grade.

Learning Difficulty for English Speakers

"Many people wonder how long it will take them to become proficient in a certain language. This question, of course, is impossible to answer because a lot depends on a person's language learning ability, motivation, learning environment, intensity of instruction, and prior experience in learning foreign languages. Last, but not least, it depends on the level of proficiency the person wishes to attain.

The Foreign Service Institute (FSI) of the US Department of State has compiled approximate learning expectations for a number of languages based on the length of time it takes to achieve Speaking 3: General Professional Proficiency in Speaking (S3) and Reading 3: General Professional Proficiency in Reading (R3). It must also be kept in mind that students at FSI are almost 40 years old, are native speakers of English and have a good aptitude for formal language study, plus knowledge of several other foreign languages. They study in small classes of no more than six. Their schedule calls for 25 hours of class per week with three or four hours per day of directed self-study." (Wikibooks)

Bibliography

ACTFL www.actfl.org/publications/guidelines-and-manuals/actfl-proficiency-guidelines-2012

AAPPL <u>www.aappl.actfl.org</u>

Center for Applied Second Language Studies (CASLS). "What Proficiency Level Do High School Students Achieve?" University of Oregon Updated April 23, 2010

Center for Applied Second Language Studies (CASLS). "How Many Hours of Instruction Do Students Need to Reach Intermediate-High Proficiency?" University of Oregon, September 10, 2010.

Toth, Carrie. "A Journey of Increasing Student Proficiency" CI Peek blog. March 1, 2016.

Natalia. "My first bite at AAPPL logistics." Blog post. <u>https://natadelblog.wordpress.com/2016/05/08/my-first-bite-at-aappl-logistics/</u>

Wikibooks "Learning Difficulty for English Speakers" https://en.wikibooks.org/wiki/Wikibooks:Language_Learning_Difficulty_for_English_Speakers